

http://www.cashinonchaos.com/hans http://moneytide.com

CASH IN ON CHAOS NEWSLETTER - October 30, 2001-10

Dr. Al Larson, aka Hans Hannula, voice 303-452-5566, fax 303-457-9871,email allarson@moneytide.com

Stocks did rally this month, but are now looking weak again. Tbonds still topping . IBM top rolling over. Interest rate low coming in. Swiss Franc resumes rally. Gold trying to break the Mother of All Converging Triangles. Wheat heads higher. World markets mixed. Basic astrocycles . Solar energy update. AstroPhysics in Australia.

STOCKS

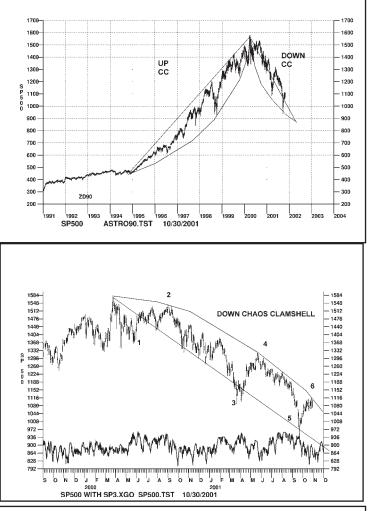
Stocks rallied as forecast but are now encountering weakness. If this weakness continues, prices may retest the lows of the year. This retest may extend into next year.

The long term chart shows stocks in a down Chaos Clamshell from their all-time high of last year. They may be forming a massive Head and Shoulders pattern with the neckline at 930 on the S&P.

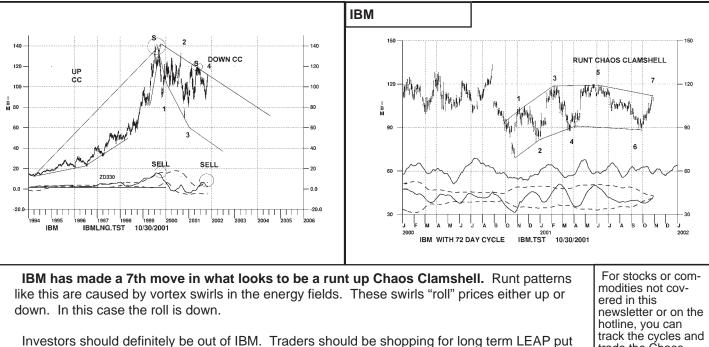
The near term chart shows what looks to be 6 moves in a down Chaos Clamshell. A 7th move could carry prices to the 930 level.

We have advised investors to be out of stocks for the past year and continue to recommend that. Traders may take advantage of the short term swings by following our hotlines.

Longer term, our forecast for 2002 is generally bearish. The huge bull market of the 1990's has yet to be corrected sufficiently. However, this is a time to be alert for longer term opportunities. While the DOTCOM MANIA turned out to be a bust, the new technology represented by the Internet will forever change how the world operates. That technological change will provide many trading and investment opportunities in the future. The key now is to conserve one's resources until those opportunities arise.



This letter is written by Al Larson, aka Hans Hannula, full time trader, PhD (Electrical and Computer Engineering), RSA, CTA. It incorporates his original scientific research into market chaos, its causes, patterns, and trading techniques. The Chaos Clamshell shown is the unclassified version of the confidential *Hannula Market Fractal*, which is taught in his *Cash In On Chaos* course. Hotline updates to this letter are available daily on email as Chaos Trader's Hotline and Tomorrow's Market Hotline available for \$99/Mo., billed for 3Mos.at \$297, renewed automatically. See page seven for more details.



track the cycles and trade the Chaos Clamshells using the Trading System Toolkit.

ECONOMY/RATES

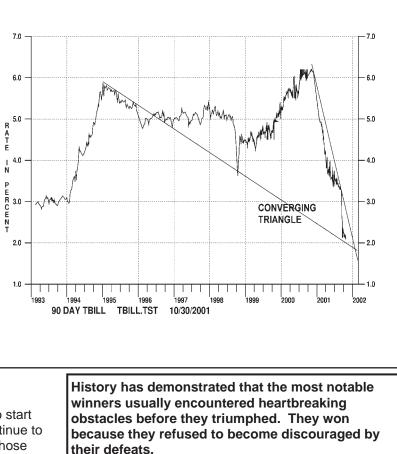
options.

The economy continues to struggle. It was struggling long before September 11th, but that event is now a convenient scapegoat. The Fed has continued to apply its interest rate tool aggressively, but without the desired effect.

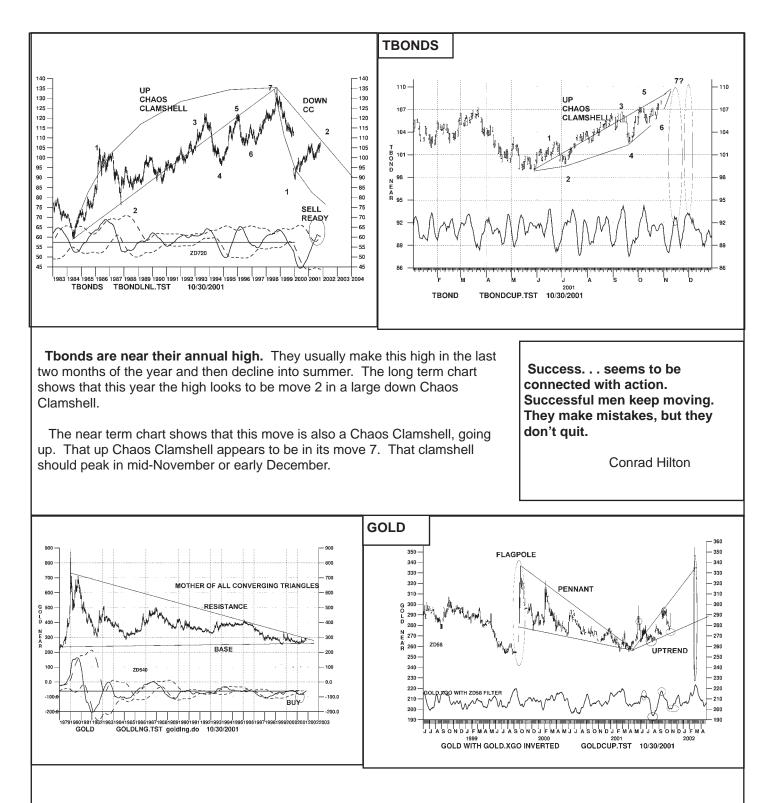
The chart shows that interest rates are in a down converging triangle. That triangle suggests that rates will not go much below 2 percent. I personally cannot remember interest rates at 2 percent. They did reach that level during the Great Depression. When rates were so low many banks failed. Remember that interest rates are what banks charge for the use of money. When rates are too low, the banking system becomes unprofitable. If that continues too long, banks go out of business. When banks go out of business, businesses can't borrow money. That leads to a depression.

Alan Greenspan and the other members of the Federal Reserve Board are well aware of this. The economic stimulus programs being pushed in Congress are designed to head off this possibility. Hopefully, they will work.

The chart suggests that they will. I expect rates to start rising shortly. Meanwhile many companies will continue to struggle and restructure to get their costs in line. Those companies that manage to do that well will be tremendous investment bargains.

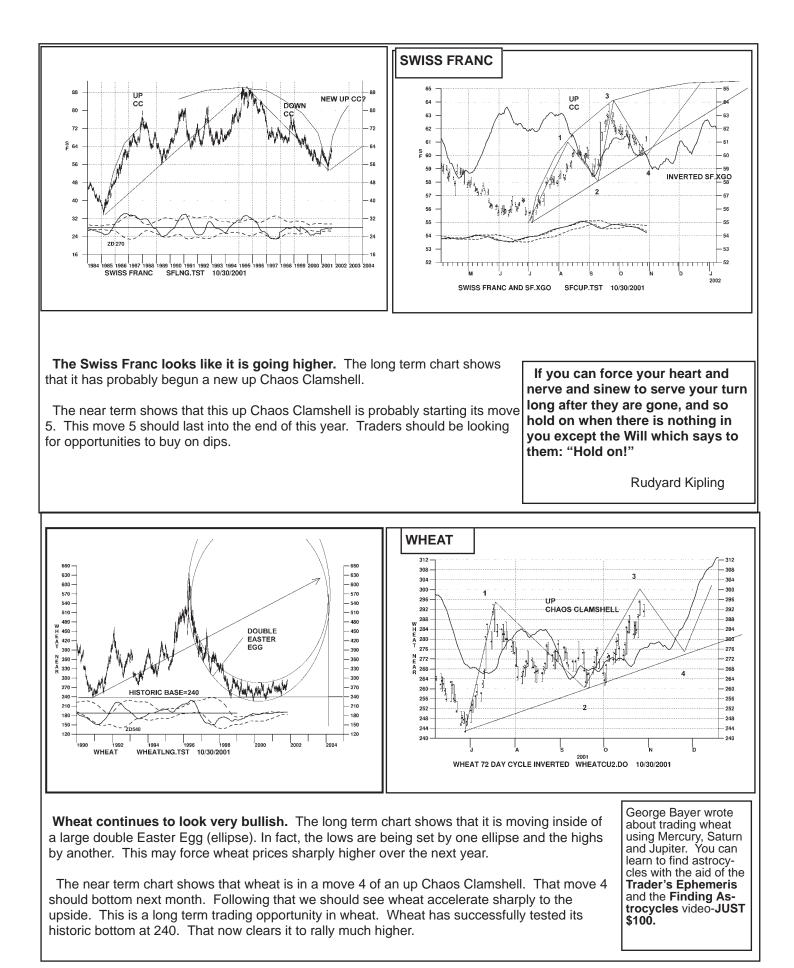


B.C. Forbes

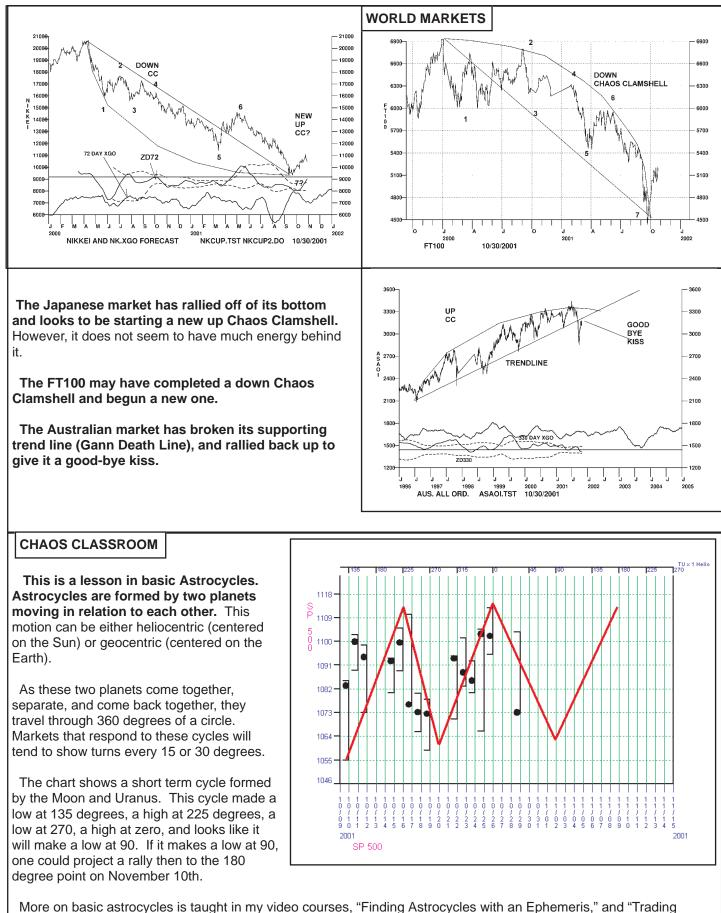


Gold continues its bullish ways. While it is still trapped inside the Mother of all Converging Triangles, it looks like it may finally break out.

The near term chart shows the completed flagpole and pennant pattern. This pattern has been followed by higher prices. If the up trend shown continues, it will attract even more buyers. With the increased uncertainty and instability in the world, gold will once again become an attractive investment. While I do not recommend putting all of ones eggs in the gold basket, it might be wise to add a little gold to one's long term portfolio.



OCTOBER 2001



More on basic astrocycles is taught in my video courses, "Finding Astrocycles with an Ephemeris," and "Irading MoneyTides."

ASTROPHYSICS AND CHAOS THEORY

This chart shows the Gann Death Line

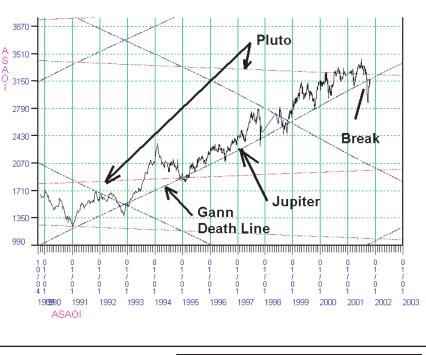
in the Australian market. This chart is very similar to the chart used last year to identify the top in the US stock market. I presented it last April at the Astro Economics Conference.

All such lines have a physical cause. The physical cause can be tracked down by properly computing the electrical flux lines caused by the planets.

In this case the Gann Death Line was brought about the motion of the planet, Jupiter, just as it was in the US market. The only difference was one of timing.

Interacting with this Jupiter flux line were two flux lines generated by the planet, Pluto. When prices based off of the lower Pluto line, they rallied up the Jupiter line until stopped by the upper Pluto flux line. This is a large scale version of a "band gap energy jump."

This chart tells us that the Australian market is probably headed lower.



Do not worry about whether or not the sun will rise. Be prepared to enjoy it.

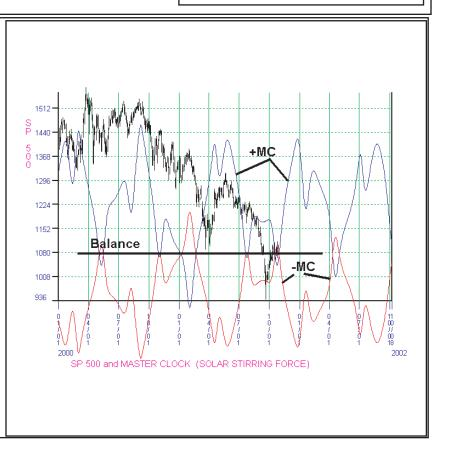
ENERGY

This chart shows the Master Clock and the US stock market. The Master Clock is a computation of the tidal forces stirred up on the Sun as the planets rotate about it. Stock prices tend to follow this energy function, or its inverse.

Chaotic markets always have at least two solutions. In this case following the Master Clock is one solution, and following the inverted Master Clock is the other solution.

When the two solutions counteract each other they tend to form a balance level. This causes prices to congest and go sideways. Eventually one of the forces will win out, and prices will move chaotically until they establish a new balance.

This chart shows a balance in the S&P at a price of 1080. A hard break below that level would suggest that prices will follow the inverted Master Clock, marked -MC on the chart.



QUALITY IMPROVEMENT

This month our electronic networks got a little bit less chaotic. After replacing a major piece of hardware, Qwest managed to get my DSL line working. They did this just in time to install a second DSL line. This second line is a 1.1 Mbit symmetric line. On it I plan to run a new web server. When things are ready, this web server will replace our current web server, which sits in a machine room in Boulder, Colorado. Bringing the web server into my office will simplify many of our activities, such as the Friday Chaos Clinic. Watch for changes in our web based services.

In addition to changing our Internet access technology, we have also changed both of our data feeds to eSignal. This was prompted initially by eSignal

HOTLINE POSITION TRADING TRACK RECORD

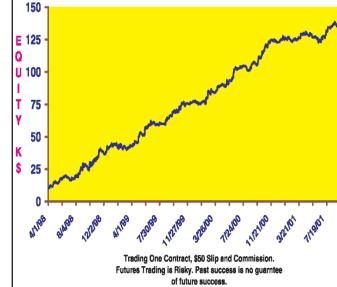
announcing that they would no longer provide futures quotes on their FM link. Just after I got the conversion done, I got a letter from them announcing that they were discontinuing their FM transmission in Denver. I am sure they knew that when they sent out the first letter. Not wanting to be blindsided twice, I also transitioned my satellite feed to eSignal. Interestingly enough, when I discontinued the satellite feed, they told me they did not want the equipment returned. Any guesses on how long it will be before I get a letter saying they are discontinuing the satellite service?

PEOPLE AND HAPPENINGS

This has been a "hurry up and bury the nuts before snow flies" month." Besides all the work needed in changing over my network and data services, I rebuilt the fence in my back yard, put a new roof on my shed, and repaired a heated bird water basin in "Bird Mountain." So now I need a vacation.

Thanks for all the phone calls and emails. We sincerely appreciate them. We appreciate the interest in our work, and have now done the Chaos Institute pages on our website. This ongoing seminar series begins in November. You can go to our website to sign up.

Also, we continue to add products to our Estore. Christmas is coming, and a great Christmas gift for someone is a set of personal XGO charts.



MOONTIDE ONE-A-DAY EQUITY


All for now. See you next month.

We did purge addresses last month. If this is a sample newsletter, you will stay on our list until purged. The date after your name tells you the last month you will receive unless you renew. **Renewals are \$240/year.** Renew now. *I do take 3 month and 6 month renewals as well*. Just pro-rate the cost. *Call 303-452-5566 with your renewal or order online.* Visa and Mastercard taken.

60

The **Cash In On Chaos Newsletter** (formerly the Market AstroPhysics Newsletter) is published 12 times per year, between the 20th and the 31st of the month. Subscriptions are \$240 per year, including the AstroDow and Master Clock timing information. We may or may not hold securities mentioned. Sources of information are believed to be reliable, but are not guaranteed. Opinions and recommendations are given with the understanding that our sophisticated investors are aware of the risks involved. Past success is no guarantee of future success. Simulated trading results may over or understate actual results. CIOC Newsletter is written and published by Dr. Al Larson, PhD, RSA, CTA. 303-452-5566., fax 303-457-9871 MicroMedia , 4224 East 126th Ave., Thornton, CO 80241. Mastercard , Visa accepted. Hotline available daily (Chaos Trader's Email or Tomorrow's Market Email). Just \$99/Mo, billed for 3mos @ \$297, renewed automatically. Sign up at: http://moneytide.com

S	М	OC T		3ER Th		Sa
	1	۶	3	² 4	5	6
7	8	9	10	² 11	12	13
V	15	М				
² 21	22	23	24	25	26	27
28	29	² 30 v	31			



2 = AstroDow2 3= AstroDow3 4=AstroDow4 P=AstroPoint extreme F=Full moon N= New Moon

- M = Mercury Lunar Chaos
- V= Venus Lunar Chaos

Your Electric Life, Science for a New Age

by Dr. Al Lason, Ph.D. (aka Dr. Hans Hannula)

Whether you realize it or not, you are being strongly influenced by a very powerful electrical force - the earths electric field. This field produces currents through your body that are 250,000 times as strong as the currents that run your brain. Recognition of this fact, research, and experimentation have led former Bell Labs engineer and scientist Al Larson to a series of insights into many previously unexplained phenomena. His findings cover a wide range of topics, such as dowsing, the human aura, consciousness, bio-circuits, Feng Shui, natal astrology, stock markets, remote viewing, energy field medicine, de ja vu, dreams, and religious experiences. His own discovery of sudden *impulses* *shows how we are all connected by the field in a *Cosmic Internet**. Al provides a rational explanation of how these phenomena work through the earths electric field, along with guidance of how this knowledge can be used to improve your own life. Do not miss this clear, concise, convincing explanation of how things work.

Just \$18 + \$2 shipping and handling US/Canada Call 303 452 5566. Mastercard/Visa accepted.

XGO CHARTS

XGO CHARTS FOR ANY MARKET OR PERSON. NEED DATE OF FIRST TRADE OR DATE OF BIRTH. I HAVE DATA FOR MOST STOCKS AND ALL COMMODITIES. CAN DO FOR ANYTHING OR ANYONE ELSE IF YOU KNOW DATE. \$36. ENERGY CHARGING KIT .. \$72

THANKSGIVING SPECIAL

Part 1. FRACTAL OF PI Course - \$360 - save \$360, if you have taken the CIOC Course. Part 2. CIOC + FOP Course - \$720 - save \$720. Part 3. 21% off all orders over \$600.

Hotlines and packages are not included. Double discounts not allowed. Special good until midnight, November 30, 2001.